

FAQ > Roaster > Account & Profile Management > How do I Change My Personal Profile Picture?

How do I Change My Personal Profile Picture?

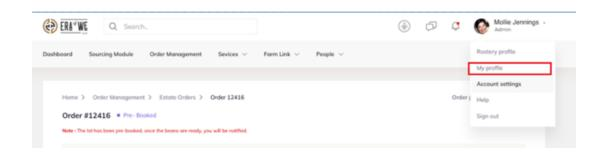
Nehal Gowrish - 2021-09-14 - Account & Profile Management

BRIEF DESCRIPTION

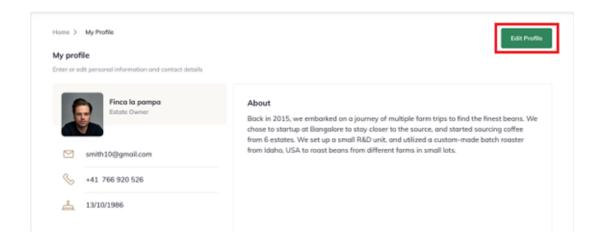
The Era of We application allows you to update your personal profile picture. In this documentation, you will understand how to change my personal profile picture as a microroaster.

STEP BY STEP GUIDE

Step 1: Log in to your account, click on your profile icon at the top-right corner of the interface, and select 'My profile' option from the drop-down menu.

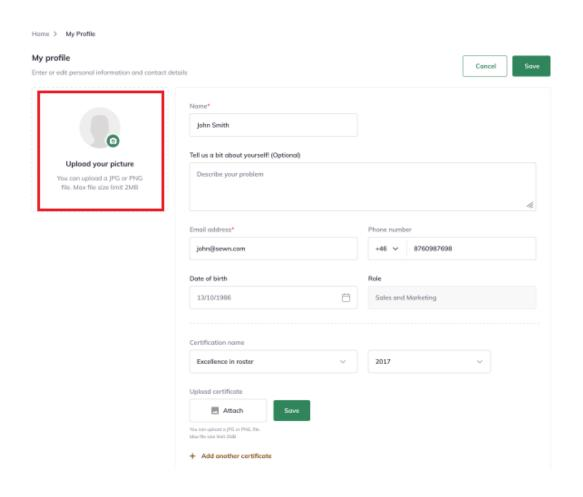


Step 2: Click on the 'Edit Profile' button to start customizing your personal profile.



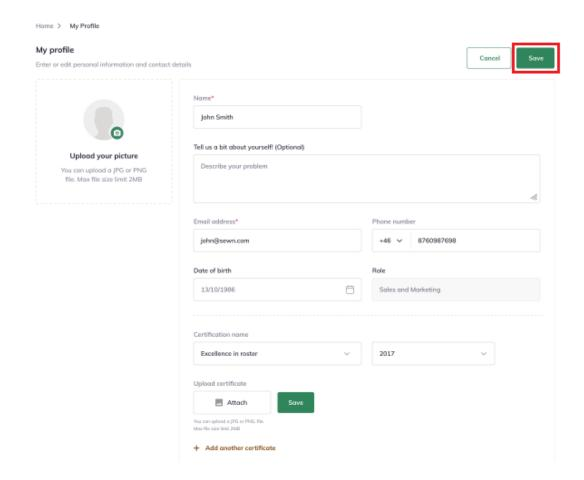
Step 3: Here you will see options

to customize your personal profile. Select the camera icon to upload a profile picture of your choice.





Step 4: Finally, click on the 'Save' button to store your changes.



Thus, you can change my personal profile picture as a roaster.

"If you still have any queries, then please feel free to connect with our support team."